

XTS

THE NEW MONITOR THAT REVOLUTIONISES VIDEO ENTRY SYSTEMS CAME BPT



CAME.COM







XTS: THE CONCEPT

"Our goal was to build the best video entry receiver on the market, with no compromises!

The components, build quality and software flexibility needed to set a new standard and surpass any product we have ever built before.

We have certainly achieved this with XTS."

Paolo Menuzzo CAME President





CONTENTS

6 VERSIONS	
------------	--

- 7 INSTALLATION SOLUTIONS
- 8 ANTI- REFLECTION TECHNOLOGY
- 10 DISTINCTIVE POINTS
- 12 MESSAGING
- 14 CUSTOMISATION
- 16 CUSTOMISED INTERFACE
- 18 CONNECTING YOUR XTS
- 20 MANAGEMENT FROM SMARTPHONE
- 21 VIDEOENTRY APP
- 22 X1 SYSTEM UPDATE
- 24 SELECTION GUIDE
- 26 INSTALLATION EXAMPLES: XTS 7 WIFI X1 SYSTEM
- 28 INSTALLATION EXAMPLES: XTS 5 IP IP360 SYSTEM
- 30 INSTALLATION EXAMPLES: XTS 7 IP IP360 SYSTEM

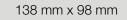
XTS HAS ARRIVED: THE NEW TOUCH SCREEN VIDEO ENTRY RECEIVER

7" MONITOR

185 mm x 129 mm









INSTALLATION SOLUTIONS

SURFACE MOUNTED

24 mm

XTS has been designed to adapt in an elegant way to all the environments in which it is installed. The total depth is 24 mm when it is wall mounted.





11 mm

It becomes ultra slim when it is installed recess mounted, the depth in this case is only 11 mm.

MAGNETIC FASTENING SYSTEM FOR BOTH RECESS-MOUNTED AND SUR-FACE-MOUNTED SOLUTIONS

To make the installation simple and quick, XTS is equipped with a series of powerful mini magnets to securely hold the entry receiver to its bracket. Pull firmly to access the back side and the terminal board.

TABLE MOUNTED

The elegant table stand is available as an accessory, allowing the XTS to be used even in different applications, such as a reception desk or a concierge.



OPTICAL BONDING ANTI-REFLECTION TECHNOLOGY

Inspired by the desire to produce the highest quality video entry product available, we have used the latest cutting edge technologies to obtain this excellent touch screen monitor.

To minimize the annoying reflection on the screen, XTS is equipped with the **optical bonding** technology: an advanced process in which the various layers that form the screen are processed. This processing also greatly increases the display contrast and therefore the video quality.

XTS is the first video entry monitor on the market to employ this innovative technology.

OPTICAL BONDING TECHNOLOGY

INCREASED STRENGTH

IMPROVED DURABILITY

RESISTANCE TO FOGGING


IMPROVED TOUCH SCREEN SENSITIVITY



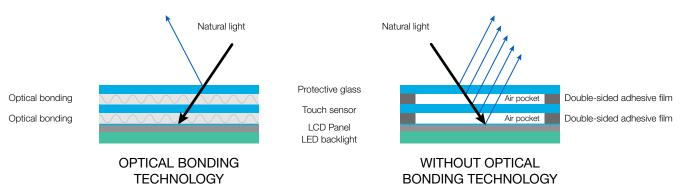


NOTEHD Screen only available in IP models. The image above has been modified for illustrative purposes.

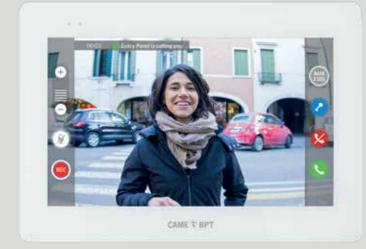
CAME T BPT



саме 🕆 врт



DISTINCTIVE POINTS



VIDEO RECORDING DURING CALLS

Do you wish greater security and peace-of-mind? With a simple touch on the relative icon of the display, you can activate the audio and video recording of the current call.

VIDEO RECORDING

Expecting an important delivery and don't want to be disturbed? Simply enable the automated video voicemail and record an outgoing message. You can review your saved audio and video footage of the call also from the remote app. Video messages are stored to the internal memory of the XTS monitor and streamed directly to your smartphone, without having to store the video in the cloud*.

A notification from the VideoEntry app alerts the user that there is a message.



* patent pending



CCTV INTEGRATION

Do you own an IP CCTV system and want to access live images on the video entry receiver cameras?

The video surveillance system can be easily integrated with XTS to increase the security level in order to check the area before opening the door.



CUSTOMISED BACKGROUND

Do you want to add a touch of colour to your XTS? You can customize the background with different colour combinations according to your preferences.



MISSED CALLS NOTIFICATION

Need to know if someone tried to contact you when you were away from home?

XTS will provide a missed call log showing the dates and times. Even when the monitor is in standby, a LED will flash to alert the user of missed calls and voicemail messages.





AUTOMATIC DOOR OPENING

Having a party and don't want to keep having to get up to let everyone in?

Activate the auto open feature on XTS and next time the call button is pressed the door will open automatically. This function is also perfect for professional studies where there is an endless stream of visitors. The function activation time is programmed according to the opening time of the study and the door is opened automatically.

INNOVATIVE CONCIERGE MESSAGING SERVICE

Whether sending a notification to an individual or an entire building, the messaging function, combined with the flexibility of our concierge software, is a powerful communication tool that provides great benefits in living contexts where there is the concierge service.

The whole process is carried out with maximum security because residents or occupiers do not need to provide personal contact details. The system is designed to ensure total protection of sensitive data and at the same time offers a convenient and powerful concierge information tool, designed for modern living environments.

BIDIRECTIONAL MESSAGES

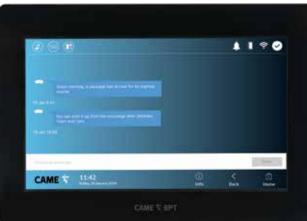
Residents can reply to messages or notify the concierge of events without the need to call.

MESSAGES TO INDIVIDUALS, GROUPS OR ENTIRE BUILDING.

The concierge can select who needs to receive the notification so only those affected are notified.







MESSAGE EXAMPLES:

SINGLE APARTMENT

Parcel notifications

Booking confirmations

INDIVIDUAL FLOOR WITHIN APARTMENT BLOCK

Maintenance Work Notifications

ENTIRE BUILDING

Road closure notice Public transport delays





Good morning, we would like to inform you that on 22nd January there will be an interruption to your electricity supply from 8am to 10am.



BUILDING MESSAGE EXAMPLE

Good morning, a package has arrived for you by express courier.

F



CONCIERGE

PERSONAL MESSAGE EXAMPLE

FULLY CUSTOMISE YOUR XTS EXPERIENCE

The XTS graphic user interface can be fully customised through the dedicated software. This feature is available on all IP versions.

Home and operational screens can be personalised with any background image and with custom buttons that can be placed anywhere on the screen. Unused function buttons can be removed for a cleaner and more functional screen. Background images and custom buttons can be imported in the individual device to make your XTS truly unique.

The custom buttons previously imported by the user can be assigned to the functions. For example load in an image of the actual entrance and press that image to activate the camera preview. Change the page order and layout to suit the installation when swiping between screens.

The custom layout can be used for the individual XTS and for all monitors in the building. In this way all the video entry receivers of the building or residence can have the same logo and layout, standardising icons and colour palettes. Give each floor of a building a unique design, offer the penthouse an exclusive interface with additional features, the possibilities are endless with XTS.

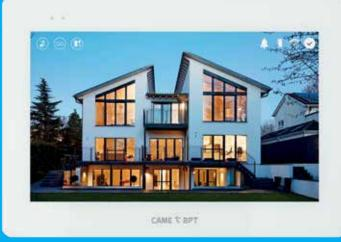
The logo or data of the maintenance company can be set as screen background, especially useful in industrial or commercial contexts. The only limitation of XTS is your creativity.

XTS stands out for its ability to integrate into every context.

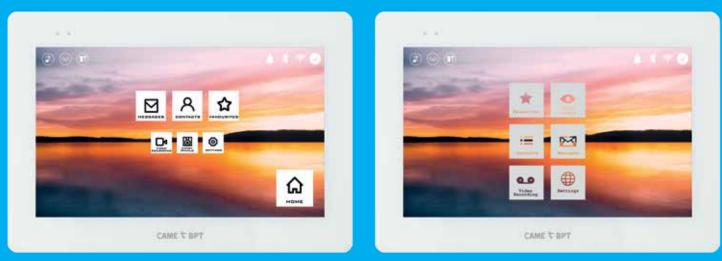
САМЕ Т ВРТ

UNLIMITED WALLPAPER OPTIONS





BESPOKE BUTTON SIZES



VARIABLE LAYOUT OPTIONS





CUSTOMISABLE INTERFACE

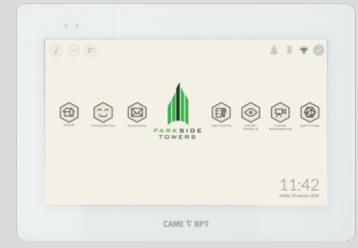
RESIDENTIAL EXAMPLES





CAME T. BPT

COMMERCIAL EXAMPLES





INSTALLER LOGO AND CONTACTS





CAMESBPT

САМЕ 🕆 ВРТ



6.2

CAME T BPT

CREATE TOTALLY BESPOKE MENUS

Customise buttons: designs, sizes, colours, placement

Upload bespoke background images: e.g. blend to the apartment colour scheme, incorporate the developers logo, family photos or even include your logo and contact details for call outs. The list of possibilities is endless.

USE YOUR OWN WIFI TO CONNECT TO XTS

YOU CAN USE THE HOME CONNECTION TO BRING THE VIDEO INTERCOM ON TO THE NETWORK, AT NO EXTRA COST.

XTS is equipped with a WIFI card and with a simple configuration it can be connected to the Internet. In this way, you can use the video door entry system remotely via your smartphone or tablet.



FOUR APP LICENSES INCLUDED*

Each internal derivative XTS 7 includes 4 app licenses to record as many mobile devices.

NOTE

The WiFi function is only available on XTS versions with a 7" display. *XTS 7 IP includes up to 19 app licenses for each device.

CAME T BPT

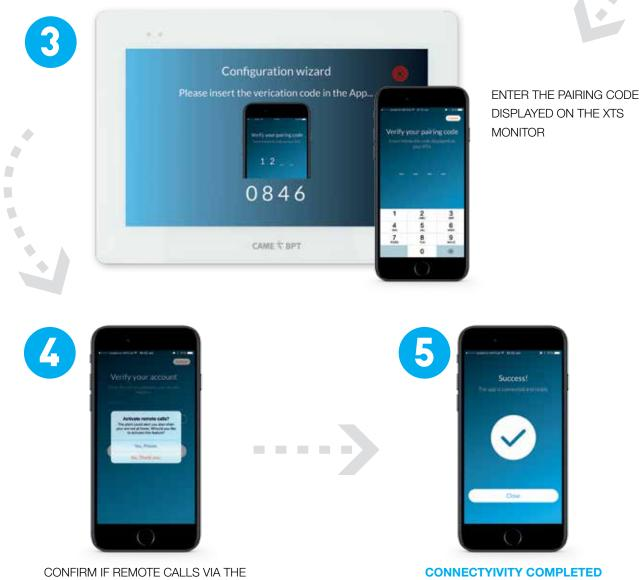
EASY APP SETUP





CONNECT YOUR SMARTPHONE OR TABLET TO THE APARTMENT WIFI 2

DOWNLOAD THE VIDEOENTRY APP, ENTER, AND SELECT THE XTS VIDEO ENTRY RECEIVER



CLOUD ARE REQUIRED

THE MOBILE DEVICE IS NOW ABLE TO RECEIVE CALLS VIA THE VIDEOENTRY APP.

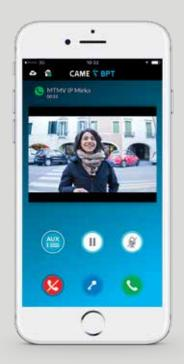
REMOTE MANAGEMENT BY SMARTPHONE





REMOTE MANAGEMENT

- RECEIVE CALLS ON YOUR SMARTPHONE AND TABLET
- OPEN YOUR FRONT DOOR
- SWITCH ON YOUR LIGHTS
- DISPLAY THE ENTRY PANELS LIVE VIDEO
- CALL YOUR HOUSE ON THE XTS RECEIVER



VIDEOENTRY APP

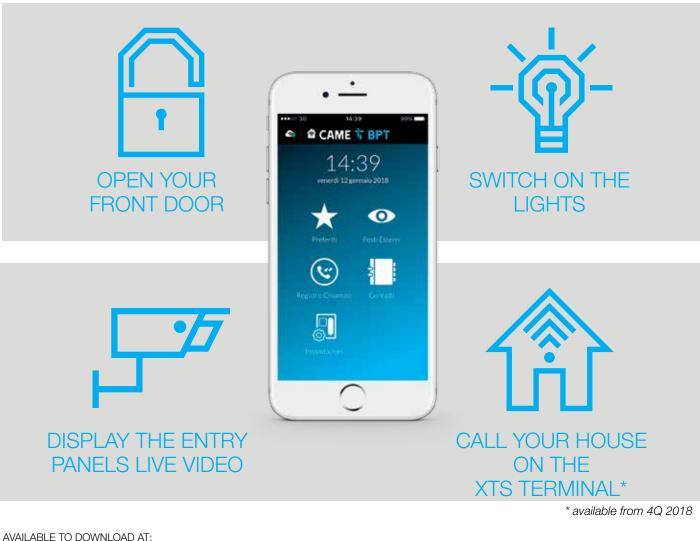
THE APP THAT ALLOWS YOU TO MANAGE ALL THE CAME BPT REMOTE VIDEO ENTRY SYSTEMS

This app, available free for both iOS and Android devices, allows you to manage calls from the entry panel directly from smartphones and tablets.

Once you have downloaded the app and enabled the internal extension to the CAME CONNECT service, just enter the user credentials (present in the appropriate menu of the terminal) to complete the association of mobile device on the XTS terminal.

RECEIVE CALLS FROM THE ENTRY PANEL ON YOUR SMARTPHONE

When a call is made from the entry panel it is activated on the XTS and also on the app of the smartphones connected to the extension. In this way you can see who coverage or data network are necessary).







CAME T BPT



REPLACE YOUR OLD X1 VIDEO ENTRY RECEIVER WITH XTS



OPALE

The X1 version of XTS monitor is compatible with all existing X1 video entry monitors. You can either extend existing X1 systems, or replace and upgrade to XTS using the existing entry panel and system structure.

BY SWITCHING TO XTS 7 WIFI, USERS MAY BE ABLE TO TAKE ADVANTAGE OF XTS AND OF THE VIDEOENTRY APP WITHOUT THE NEED FOR ANY ADDITIONAL EQUIPMENT.

XTS COMPATIBLE ENTRY PANELS

CAME T BPT



LITHOS



MTM



THANGRAM



VR PLAQUES

X1

CONNECT YOUR OLD X1 SYSTEM TO THE NEW APP

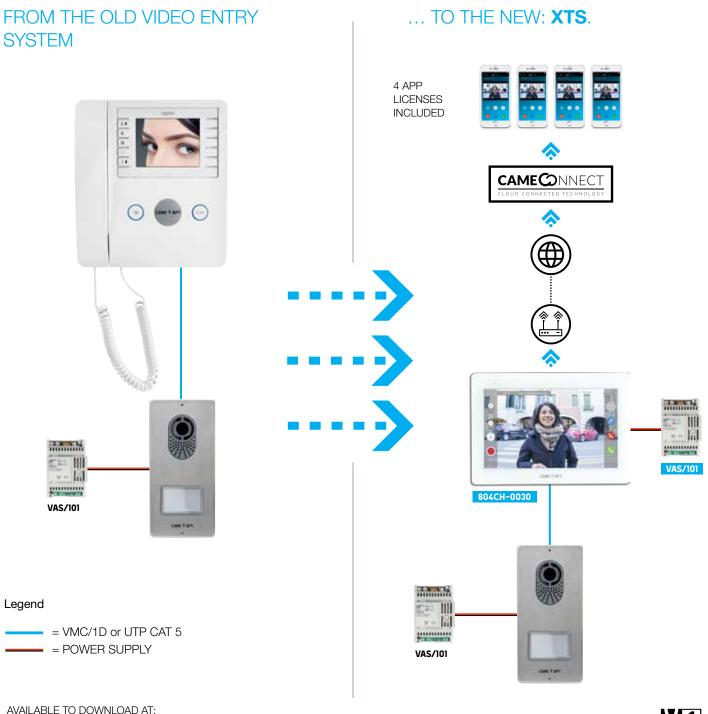
2 WIRED SYSTEMS ONLY

Google Play

App Store

Remote management of a X1 video entry system is now easy. Just replace the old video entry system with a XTS version and connect to the home WIFI network. No need to change cables or make other changes to the equipment.*

You can answer calls from the entry panel from anywhere in the world via the CAME cloud (WiFi or data network required). The XTS video entry receiver includes 4 app licenses to associate it with as many mobile devices.



X1

CHARACTERISTICS

CHOOSE THE RIGHT VERSION FOR YOU



PRODUCT CODE	XTS 7 WH WIFI	XTS 7 BK WIFI	XTS 7 WH WFBF	XTS 7IP WH WIFI
COLOUR	WHITE	BLACK	WHITE	WHITE
COMPATIBLE X1 SYSTEM	•	•	•	
COMPATIBLE IP360 SYSTEM				•
WIFI CONNECTION	•	•	•	•
7" FULL TOUCH SCREEN MONITOR 1024 X 600 PX	•	•	•	•
5 ^{°′} FULL TOUCH SCREEN MONITOR 800 X 480 PX				
WALL MOUNTED	•	•	•	•
RECESS MOUNTED	•	•	•	•
APP LICENSES FOR DEVICE	4	4	4	19
VERSION FOR THE HEARING IMPAIRED			•	

САМЕ 🕆 ВРТ





XTS 7IP BK WIFI	XTS 7IP WH WFBF	XTS 5IP WH	XTS 5IP BK
BLACK	WHITE	WHITE	BLACK
•	•	•	•
•	•		
•	•		

|--|

•	•	•	•

19 19 - -

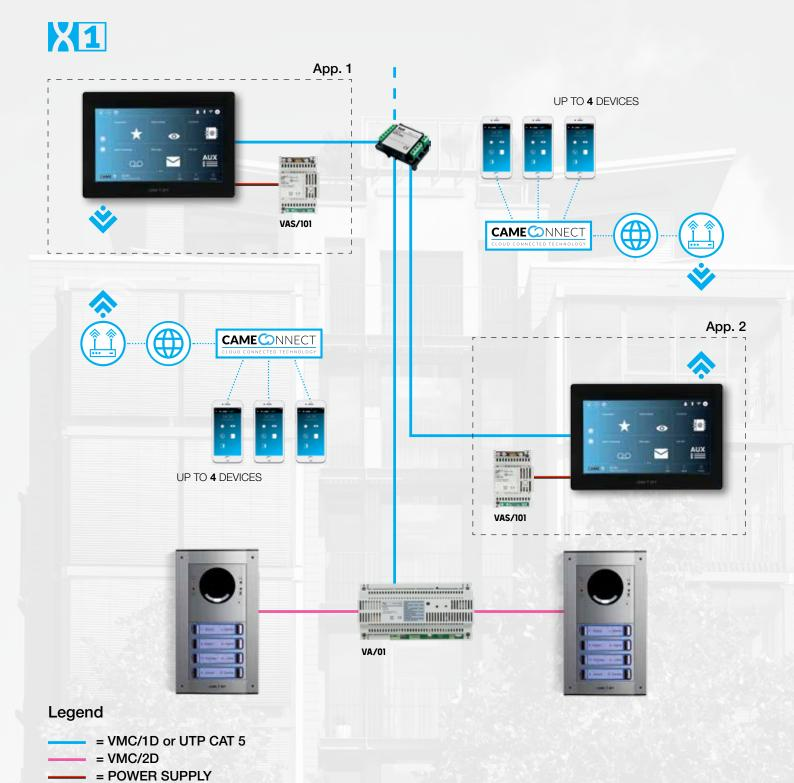
ightarrow	

INSTALLATION EXAMPLES XTS 7 WIFI – X1 SYSTEM



Legend

= VMC/1D or UTP CAT 5 = POWER SUPPLY



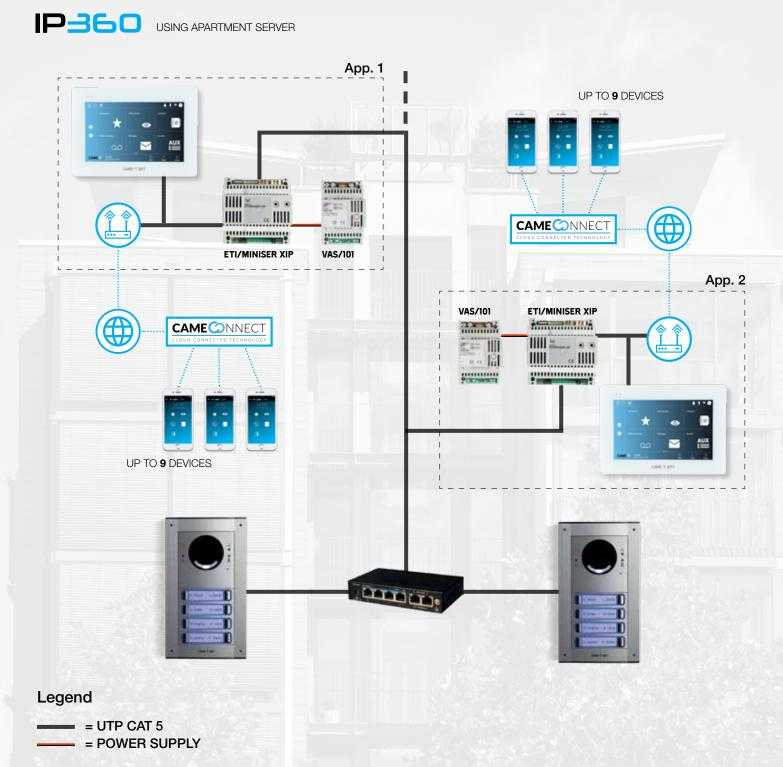
27

INSTALLATION EXAMPLES XTS 5 IP - IP360 SYSTEM



Legend

= UTP CAT 5

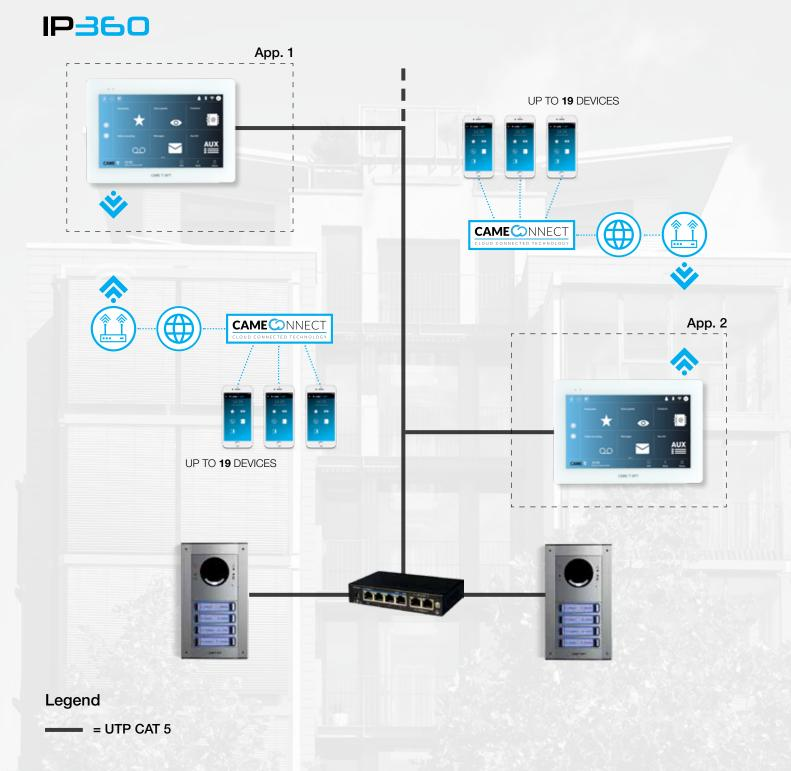


INSTALLATION EXAMPLES XTS 7 IP - IP360 SYSTEM



Legend

= UTP CAT 5





CAME S.P.A. Via Martiri della Libertà, 15 31030 Dosson di Casier Treviso - ITALY EUROPE ITALY CAME S.p.A., Treviso CAME Italia, Treviso GO, Pordenone

BELGIUM CAME Benelux, Lessines

CROATIA CAME Adriatic, Kastav

FRANCE CAME France, Paris **URBACO**, Avignone

GERMANY CAME Deutschland GmbH, Stuttgart

IRELAND CAME BPT Ireland, Dublin

NETHERLANDS CAME Nederland, Breda

POLAND CAME Poland, Warszawa

PORTUGAL CAME Portugal, Lisbon

RUSSIA CAME Rus, Moscow

SPAIN CAME Spain, Madrid PARKARE, Barcelona

UK CAME United Kingdom, Nottingham CAME PARKARE UK, Bristol ASIA INDIA CAME India Automation Solutions, New Delhi

U.A.E. CAME Gulf, Dubai

AMERICAS BRAZIL CAME do Brasil Serviços de Automaçao, São Paulo

CHILE CAME PARKARE Chile, Santiago

MEXICO CAME Automatismos de Mexico, Mexico City CAME PARKARE México, México D.F.

PERÚ CAME PARKARE Perù, Lima

USA CAME Americas Automation, Miami

AFRICA SOUTH AFRICA CAME BPT South Africa, Johannesburg

CE

© KBYENICE18 - 2018 - ENEX CAME RESERVES THE RIGHT TO MAKE ANY CHANGES TO THIS DOCUMENT AT ANY TIME. EVEN PARTIAL REPRODUCTION IS PROHIBITED.



CAME S.p.A. is certified for quality, environmental friendliness and safety by the following standards: UNI EN ISO 9001 UNI EN ISO 14001 BS OHSAS 18001